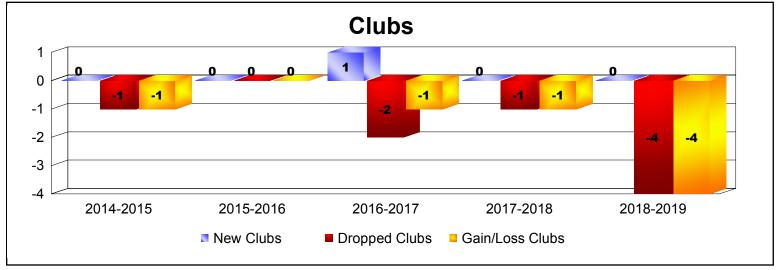
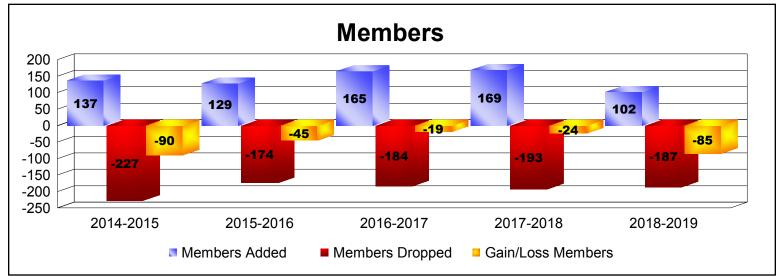
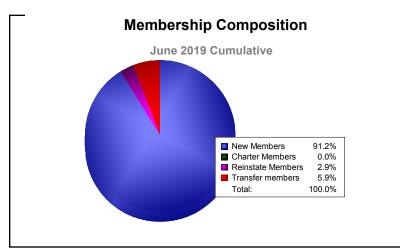
District 12 L

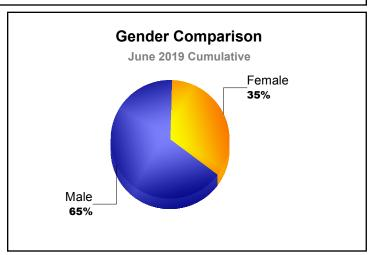
As of June 2019 Cumulative

Year	New Clubs	Dropped Clubs	Gain/ Loss Clubs	New Members	Charter Members	Reinstate Members	Transfer Members	Total Member Added	Total Members Dropped	Gain/ Loss Members
2014-2015	0	-1	-1	129	1	3	4	137	-227	-90
2015-2016	0	0	0	124	0	3	2	129	-174	-45
2016-2017	1	-2	-1	132	26	2	5	165	-184	-19
2017-2018	0	-1	-1	107	40	21	1	169	-193	-24
2018-2019	0	-4	-4	93	0	3	6	102	-187	-85
Average	0	-2	-1	117	13	6	4	140	-193	-53









MBR0065 Page 1 of 1 10/3/2019 3:11:14PM